4.3.6 Hard and Soft Magnets

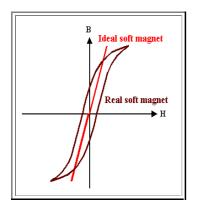
Definitions

Lets quickly go over the three questions from the preceding sub-chapter

1. What kind of hystereses curve do I need for the application I have in mind?

Lets look at two "paradigmatic" applications: A transformer core and a magnetic memory.

- The transformer core is ferromagnetic in order to "transport" a large magnetic flux B produced by the primary coil to the secondary coil. What I want is that the induced flux B follows the primary field H as closely as possible.
- In other words: There should be no hystereses loop just a straight line, as shown below

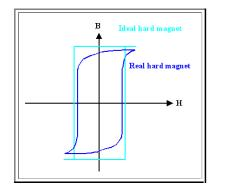


- The ideal curve, without any hystereses, does not exist. What you get is something like the curve shown for a real **soft magnet** - because that is what we call a material with a kind of slender hystereses curve and thus small values of <u>coercivity</u> and <u>remanence</u>
- If we switch on a positive field *H* and then go back to zero again, a little bit of magnetization is left. For a rather small reverse field, the magnetic flux reverses, too the flux *B* follows *H* rather closely, if not exactly.
- <u>Hystereses losses</u> are small, because the area enclosed in the hystereses loop is small.
- But *some* losses remain, and the "transformer core" industry will be very happy if you can come up with a material that is just **1** % or **2** % "softer" than what they have now.
- Beside losses, you have another problem: If you vary *H* sinusoidally, the output will be a somewhat distorted sinus, because *B* does not follow *H* linearly. This may be a problem when transforming *signals*.

A soft magnetic material will obviously not make a good **permanent magnet**, because its remaining magnetization (its remanence) after switching off the magnetic field **H** is small.

But a permanent magnet is what we want for a magnetic storage material. Here we want to induce a large permanent magnetization by some external field (produced by the "writing head" of our storage device) that stays intact for many years if needs be. Some more information about magnetic storage can be found in an <u>extra module</u>

It should be strong enough - even so it is contained in a tiny area of the magnetic material on the tape or the storage disc - to produce a measurable effect if the reading head moves over it. It should not be too strong, however, because that would make it too difficult to erase it if we want to overwrite it with something else. In short, it should look like this



- We can define what we want in terms of coercivity and remance. Ideally, the hystereses curve is very "square.
- At some minimum field, the magnetization is rather large and does not change much anymore.
- If we reverse the field direction, not much happens for a while, but as soon as we move above slightly above the coercivity value, the magnetization switches direction completely.
- Ferromagnetic losses are unavoidable, we simply must live with them

Pretty much all possible applications - consult the list in the next section - either calls for soft or for hard magnets; there isn't much in between.

So we now must turn to the second and third question:

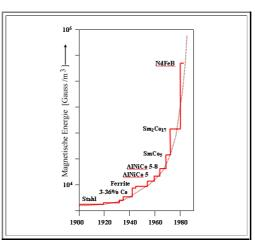
Tailoring Hystereses Curves

The question was: What is available in terms of *hystereses curves*? Good question; it immedately provokes another questions:

- What is available in terms of ferromagnetic materials? The kind of hystereses behavior you get is first of all a property of the specific material you are looking at.
- For arbitrary chemical compounds, there is little predictive power if they are ferromagnetic or not. In fact, the rather safe bet is that some compound *not* containing Fe, Ni, or Co is *not* ferromagnetic.
- Even if we restrict ourselves to some compound or alloy containing at least one of the ferromagnetic elements Fe, Ni or Co, it is hard to predict if the result will be ferromagnetic and even harder to predict the kind of hystereses curve it will have. Pure Fe in its (high temperature) fcc lattice variant is not magnetic, neither are most variants of stainless steel, for example.

But progress has been made - triggered by an increasing theoretical understanding (there are theories, after all), lots of experience and semi-theoretical guide lines - and just plain old trying out in the lab.

This is best demonstrated by looking at the "strength" of permanent magnets as it went up over the years:



Not bad. And pretty exotic materials emerged. Who thinks of Cobalt - Samarium compounds, or Neodymium - iron - boron?

What will the future bring. Well, I don't know and you shall see!

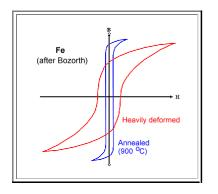
But we can do a little exercise to get some idea of what might be possible



The final question was: Can I change the hystereses curve of a given material in a defined direction?

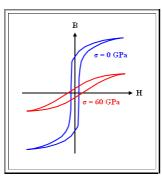
- The answer is: Yes, you can within limits, of course.
- The hystereses curve results from the relative ease or difficulty of moving domain walls in a given material. And since domain walls interact with stress and strain in a material, their movement depends on the internal structure of the material; on the kind and density of crystal lattice defects.

This is best illustrated by looking at hystereses curves of one and the same material with different internal structures.

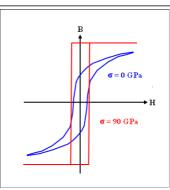


- There is a big difference for annealed, i.e. relatively defect free iron and heavily deformed iron, i.e. iron full of dislocations, as the figure on the left nicely illustrates
- We will find similar behavior for most ferromagnetic materials (not for all, however, because some are amorphous).
- Instead of manipulating the defects in the materials to see what kind of effect we get, we can simply put it under mechanical stress, e.g. by pulling at it. This also may change the hystereses curve very much:

Here we have the hystereses curves of pure Ni samples with and without mechanical tension. The effects are quite remarkable



- In this case the tension force was parallel to the external field *H*
- There is a big change in the remanence, but not so much difference in the coercivity.



- In this case the tension force was at right angles to the external field H
- Big changes in the remanence, not so much effect in the coercivity. We have an almost box-like shape, coming close to the ideal hard magnet from above.

- The final word thus is:
 - There is a *plethora* of ways to design ferromagnetic properties out there. The trouble is, we are just learning now how to do it a little bit better than by pure trial and error.
 - The future of magnetism looks bright. With an increased level of understanding, new materials with better properties will result for almost sure. Time will tell.